







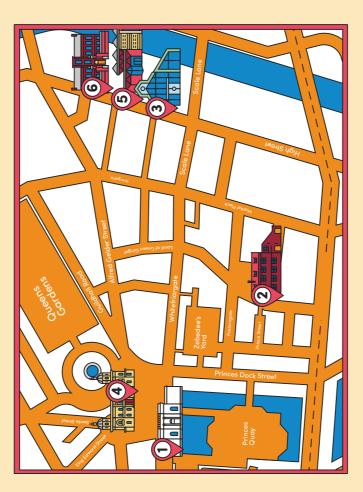
ENGLAND

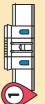
Welcome


Hull Museums and Ferens Art Gallery are full of amazing objects and artworks dating from Pre-history to the present day. In this booklet we introduce you to some of the amazing treasures of our collections and fun activities you can do inspired by them to help you delve into the magic of the museums!

How to find us:

Hull Museums and Ferens Art Gallery consist of 6 different sites across the city of Hull. Here's where to find our wonderful sites.







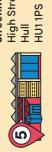
Queen Victoria Square

Carr Lane HU13DX

Maritime Museum



Streetlife Museum
High Street
Hull



South Church Side

HU1 1RR

History Museum

2

Hands on



Riding Museum 36 High Street

HU1 1NQ

를

Hull and East

Draw and Explore

This page is a space for you to flip back to and make notes and sketches of the objects and facts you discover.


Please note, it is essential to book a separate time slot to visit each of our museums. Booking is

Explore some of our wonderful museums and their amazing collections with this fun trail not required to visit the Museums Quarter Garden. To find links to our online booking pages,

please visit: www.hcandl.co.uk/museums-and-galleries

STREETLIFE MUSEUM

As you go around the gallery, can you find and draw your own version of...



Spotter Guide

As you go around the gallery, can you spot: An artwork with an




shows a river or sea An artwork which



A sculpture

An artwork which has flowers or plants in it.



List what animals you see as you go around the gallery. What different places in the world are shown in the artworks on display? List them here.

Can you find these vehicles as you go around the museum? What is the name of the company this van Ice Cream Van belonged to? **Hull Double Decker Tram**

What is the number of this tram?

Where is this bus going to?

AEC Regal Mark III

Find our collection of early motor cars.

street scene

Explore the

What foods can you see for sale in the Co-op?

Draw your favourite car here:




Find the signal box. Where is it from?



oads of artworks inspired by the sea, portraits of people young and old objects. We have paintings of royal faces, a sculpture of a cricket player and even a gigantic painting of a family of lions! For over 90 years the Ferens Art Gallery has been Hull's home for art and still continues to collect more amazing artwork for the people of Hull – like you!

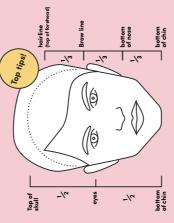
Portrait Making

head and shoulders and the details you see. Then, in the frame below or on a Have a look closely at yourself either in mirror or in a photo, focusing on your Lots of different artists have made self-portraits. Why not make your own? piece of paper, have a go at creating a portrait of yourself.



GALLERY HIGHLIGHTS

Portrait of a Young Woman' by Frans Hals, 1655-1660 This picture was painted in Holland in in the painting is but it's likely that she It isn't known who the young woman the 17th century over 350 years ago. was the wife of a merchant.





Landscapes of Imagination

Throughout history, artists have painted landscapes. Sometimes this was to show what it looked like somewhere. Other times, artists would paint landscapes from their imagination.

Close your eyes for a minute and imagine you are somewhere in nature.

Where are you?

What can you see?

What can you hear?

What is the weather like?

On a piece of paper, draw the scene you imagined and add colours.

Top tips for creating your landscape

Take a piece of paper, turn it landscape and using a Decide where you want the sky and the land to meet in your picture and draw a line across you page to ruler and pencil, divide the page into a 3 x 3 grid.

Add any key features in your landscape in an area of your grid where the lines cross to help make sure they catch people's eyes.

mark this. This known as a horizon line.

Finish off your picture by adding some colour!



Maria, from Sterne'

The lady in this painting is called Maria "A Sentimental Journey through France and is a character from a novel called and Italy." How do we think she is by Joseph Wright of Derby, 1777


feeling? What clues are there for this?"



GALLERY HIGHLIGHTS

'Christ Between Saints Paul and Peter,' Pietro Lorenzetti, c.1320

spent repairing it to make it look this good? That would take you 50 days if you 700 years old? And that 1200 hours were Did you know this golden artwork is over didn't sleep a wink!



FERENS ART GALLERY

The Ferens Art Gallery is packed full of exciting artwork, stories and objects. From paintings of royal faces, artwork Inspired by the sea and portraits of people young and old, to a gigantic painting of a family of lions, there's lots to see!

Relaxing Colouring


This peaceful painting shows a field of sheep soaking up some sunlight. It makes us think of spring and all the magical changes in nature that happen in this season.


Have a go at colouring your own version of this beautiful painting in the outline below. Don't forget to sign your name under it, so everyone knows it's yours!



GALLERY HIGHLIGHTS

Near Canterbury, Kent, 1904, William Sidney Cooper





FERENS ART GALLERY

The Ferens Art Gallery is packed full of exciting artworks, stories and objects. We have paintings of royal faces, a sculpture of a cricket player, loads of artworks inspired by the sea, portraits of people young and old, and lots more!




This painting is called 'A Summer Afternoon at Hampton Court, Surrey'. It was painted by an artist called Alice Maud Fanner and shows people relaxing in the sunshine. What is your favourite thing to do on a sunny summer afternoon? Draw a picture of it in the box below.

GALLERY HIGHLIGHT

A Summer Afternoon at Hampton Court, Surrey, Alice Maud Fanner (1865-1930).

Colour Scavenger Hunt

As a family, have a look and see what different colours you can see in the artworks below. Can you find something around your home in each of these different colours? Next, see what different shapes you can see in these artworks. Can you find objects in these different shapes around your home?





Esther Bensusan (1870-1951) (the artist's wife), Lucien Pissaro, 1893.



The Embroidered Cloak, Frances Campbell Boileau Cadell, 1920s.



Still Life with Apples, Spencer Gore, 1912.

Create your own Treasure Hunt

Looking for fun things to do at home and in the garden this summer holiday? Why not make your own treasure hunt! You can find lots of fun, simple ideas for making your own treasure hunt for children of different ages at:

www.henry.org.uk/activities/treasurehunt

Exploring Ar

Get creative with these fun art activities inspired by the artworks at the Ferens Art Gallery.

Ferens Favourites

'The Lion at Home' by Rosa Bonheur is one of the most popular paintings at the Ferens Art Gallery. On these pages, some of our team have picked out their favourite artworks from the Ferens Art Gallery collection to share with you!

Why not come and visit Ferens Art Gallery with your family this summer and see which artworks are your favourites?




STAFF FAVOURITE

'The Lion at Home', Rosa Bonheur, 1881

Alana, School Bookings: "This huge big cat canvas is a visitor favourite and I love it too, it reminds me of childhood visits to Ferens with my mum"

Creative Colouring

Get creative by colouring in this lion illustration inspired by Rosa Bonheur's beautiful painting.




Create your own Landscapes

Here are two uncomplete landscape outlines inspired by paintings in the Ferens Art Gallery collection. Have a go at completing these landscape pictures by drawing on them and colouring them in. You could add people, animals, buildings, plants, flowers, whatever you'd like!



HIGHLIGHT

View of Het Valkhof, Nijmegen, The Netherlands, G.W. Berckhout, c.1650-1660.





689

Relaxing Art

Calm Colouring

Take time out to relax by colouring in this peaceful woodland scene inspired by the beautiful painting A 'Summer Shade' by Benjamin Haughton which is part of the Ferens Art Gallery collection.



'A Summer Shade', Benjamin Haughton, 1900



The Fen, William Kiddier, c.1933

Zoe, Schools Programme Manager: "I grew up in Lincolnshire not too far from the Fens so this picture reminds me of summer days exploring the countryside. The sky always seemed so big, like in this painting, and the whole area was vast, open and green."

La Belle Jaune Giroflée, Emma Sandys, 1870

Sally, Learning Programme Assistant: "I love the colours in this painting, especially the warm yellows and oranges of the flowers in the background and the blue/ green of the girl's dress."



Mindful Mark Making

Mark Making is the creation of different lines, marks, shapes, patterns, dots and textures in a piece of art.

Let's experiment by making different kinds of marks!

Getting started

1. Using a pencil, have a go at drawing different lines, shapes and patterns on your piece of paper. You could draw dots, scribbles, zig zag lines, spirals- anything you like! See our illustration for some ideas!

2. Repeat this with a pen and see how the marks you create are different to the ones you made with a pencil.

Extra Ideas


- Experiment by closing your eyes as you make marks on your paper, or by drawing with your non-dominant hand.
- Put some music on while you create different marks on your paper. Does listening to music change the kinds of marks you make?
- If you have different kinds of coloured pens and pencils, have a go with them to see what different textures you can create.
- If you have some paints, have a go at dipping paintbrushes, natural materials like twigs and leaves, and household materials like sponges and cotton wool in paint and using them to create different marks on your paper.

What you'll need:

- 1 x piece of paper.

Spirals

- Pen and pencil (If possible get a few different kinds and colours of pens and pencils of different thickness eg. wax crayons, coloured pencils, felt tip pens.)



Diagonal lines

Mindfulness for Children at Home: Resources for Parents and Guardians

Children of all ages can benefit from mindfulness and relaxation to promote happiness. Mindfulness is about paying attention to the present moment, taking in what's around us and recognising our thoughts and feelings.

You can find mindfulness exercises for Early Years children at:

www.youtube.com/playlist?list=PLeW6e4_x2O7c2JyxCctYtLITOO1zK7ugF

Bangor University's Centre for Mindfulness has a variety of different meditations, breathing, walking and sitting exercises which you can find at:


www.bangor.ac.uk/mindfulness/audio/index.php.en

Action for Happiness has lots of great tips on simple steps we can take to help improve our own happiness and wellbeing and that of other people around us:

www.actionforhappiness.org/about-us

Find mindfulness art activities and meditations inspired by some of the artworks at Ferens At Gallery at:

www.youtube.com/playlist?list=PL6l5lP4YK8jQGPZjU_72NUOXFfKQHjs27



FERENS ART GALLERY

The Ferens Art Gallery is packed full of exciting artworks, stories and objects. From now until Monday 2nd May 2022 you can see the amazing Junior Open Exhibition. This special exhibition which is held each year is a display of amazing artworks created by children aged 15 and under in the city and nearby. Why not pop along and see their amazing creations and get inspired!



Relaxing Spring Colouring


Take some time out to relax by colouring in this picture inspired by a beautiful artwork from our collection.



COLLECTIONS HIGHLIGHT

Evening Light, Henry William Banks Davis, c.1878.





Emotional Health and Wellbeing

For support about how you feel visit the howareyoufeeling.org.uk website.



Youth Services

Support and things to do for 10-19 (24) years, visit our website for information.



SCAN ME

Children's Centres

Support and things to do for 0-10 years, visit our website for information.



SCAN ME

Get Active this summer

This artwork is called 'A Summer Shower' and it is by Charles Edward Perugini. In the artwork you can see 3 young women taking shelter under a tree whilst it rains. If you look closely you can see one of them is holding what looks like a badminton racket, and there is shuttlecock on the floor.

Exercising and keeping active is very important to keep our bodies and our minds healthy. There are lots of fun simple ways you can keep active as a family over the summer.

Here's just a few ideas:

Hurdle Jumps - Jump side to side or forwards and backwards over an imaginary hurdle.

Skipping - skip up and down a room or garden, or use a skipping rope to skip on the spot.

Obstacle course - set up a fun obstacle course with your family that you have to find your way around.

Walking - go for a nice long walk with your family. See what different things you can spot when on your walk. Can you see any animals? Can you see any plants and trees?

Yoga - yoga is a fun and simple way to exercise and it can be really relaxing. Cosmic Kids Yoga is a YouTube channel with lots of fun free yoga videos for kids:

www.youtube.com/channel/UC5uIZ2KOZZeQDQo_Gsi_qbQ

Sports and activities - visit (www.healthyholidayshull.org)

to find out what fun, free activities are happening near you this summer.

Support for families over the summer

Emotional Health and Wellbeing

For support about how you feel visit the howareyoufeeling.org.uk website.




Youth Services

Support and things to do for 10-19 (24) years, visit our website for information.

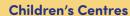












Support and things to do for 0–10 years, visit our website for information.



FERENS ART GALLERY

From 21st October 2022- Sunday 19th February 2023 there is a new exhibition at Ferens called Queen Victoria and Hull, which explores Queen Victoria and her links to Hull. In this section of the booklet, you can see some highlights of the exhibition that are from the Hull Museums Collections.

Victorian Christmas

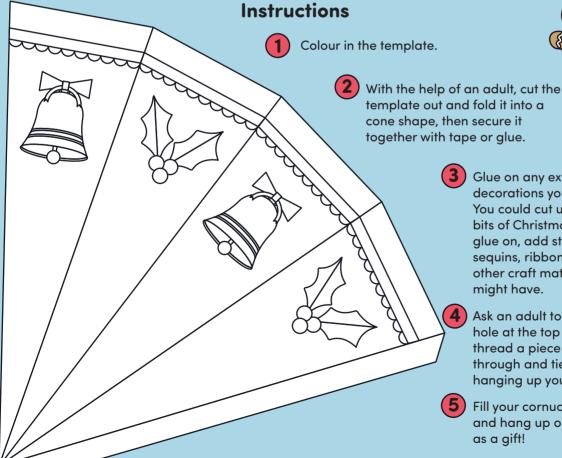
Queen Victorian was the Queen of the United Kingdom of Great Britain and Ireland between 1837 and 1901. The time in history that she was the Queen is called the Victorian Era. Queen Victoria used to celebrate Christmas with her husband Prince Albert and their family. Lots of Christmas traditions that are around today like decorating a tree, having a family meal, and giving gifts, became popular in Victorian times.

Make a Cornucopia

Cornucopias are a kind of Christmas decoration that were popular with people in Victorian times. They are decorated paper cones that were often filled with sweets or other treats and hung on a Christmas tree. Have a go at making your own cornucopia using the template below.



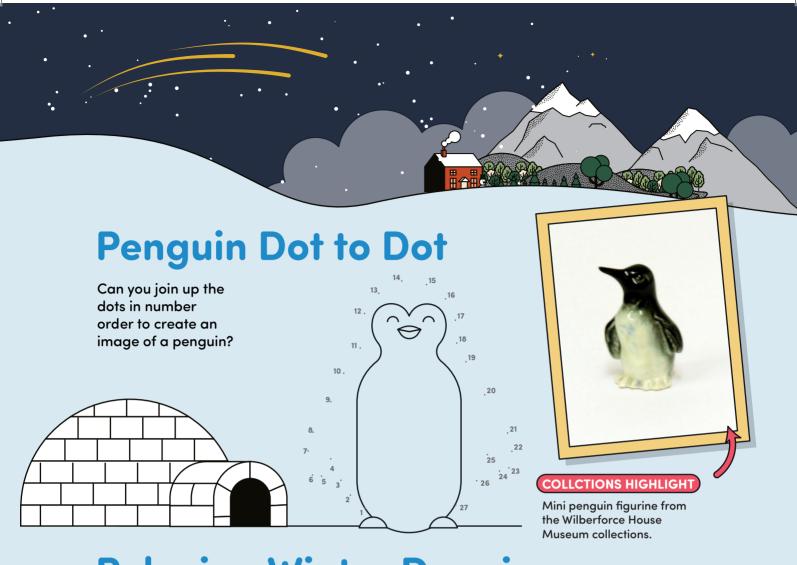
Portrait of a young Queen Victoria by Riehe.



Glue on any extra decorations you like. You could cut up old bits of Christmas cards to glue on, add stickers, sequins, ribbon, or an other craft materials you might have.


Ask an adult to help you make a hole at the top of the cone and thread a piece of ribbon or string through and tie it- this is for hanging up your cornucopia.

Fill your cornucopia with treats and hang up or give to someone as a gift!



Relaxing Winter Drawing

This beautiful calm winter painting is called Nature at Rest, and was painted by the artist Daniel Sherrin (1869–1940). Spending time outdoors in nature can be very relaxing. Have a go at drawing a quiet, calm winter picture of your own in the box below.

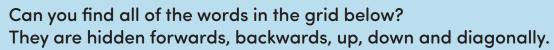


Summer Colouring Fun

Have a go at colouring in this Hull Museums summertime drawing



Summer Word Search










Water
Beach Ball
Watering Can
Strawberry
Sandwiches

Sports
Swimming
Sunhat
Butterflies
Sand









Brought to you by:



Working in partnership











KEEP IN TOUCH



@hull_museums

@hullferens



Hull Museums



@hull_museums

@ferensartgallery